## VISITING

## SHAKESPEARE PLAYHOUSE



# SHAKESPEARE BLAYHOUSE THE BUILDING


The main entrance to the building is through automatic glass doors at the front.

#### Here is a picture of Shakespeare North Playhouse




# SHAKESPEARE BLAYHOUSE THE BUILDING

Here is a picture of the entrance to Shakespeare North Playhouse



Here is a picture of the foyer at Shakespeare North Playhouse




# SHAKESPEARE PLAYHOUSE THE BUILDING

When you arrive, a member of staff will ask to scan your ticket and tell you where to go. Depending on which space or which area of the Cockpit Theatre you will be sat in, you might have to go to the first

or second floor.


There are stairs in front of the entrance.

There is also a lift which a member of staff can direct you to.



# SHAKESPEARE BLAYHOUSE THE BUILDING

Here is a picture of the first floor



Here is a picture of the second floor



## SHAKESPEARE量PLAYHOUSE THE STAFF

Here are some pictures of some of our Visitor Experience Assistants. A Visitor Experience Assistant is someone who works at the theatre and is available to help.

#### At the front desk:



#### At the bar and cafe:



## SHAKESPEARE量PLAYHOUSE THE STAFF



Our Visitor Experience Assistants will be wearing t-shirts that look like this. They will be around the foyer and inside the Cockpit Theatre, and will be happy to help if you need assistance.



#### Not all staff will be wearing these t-shirts

This is a photo of Richard, a Visitor Experience Manager. Managers won't be wearing one of these t-shirts, but will be in the building and able to help you and answer any questions.



# SHAKESPEARE PLAYHOUSE THE COCKPIT THEATRE

The Cockpit Theatre is where many performances take place. There are three levels to the Cockpit. You may be sitting very close to the stage or you may be quite high up and looking down on the stage. You will have some time before the show starts to find your seats and get comfortable.

The Pit is on the ground floor.

The Lower Gallery is the first floor.

The Upper Gallery is the second floor.

#### Here is a picture of inside the Cockpit Theatre



## SHAKESPEARE BPLAYHOUSE THE COCKPIT THEATRE



You will need your ticket to get into the Cockpit Theatre or the Studio or Performance Garden.

You may need to wait in the foyer before the show starts. Other audience members may be waiting there to watch the show as well, so it might be busy.

Doors to the Cockpit Theatre will open about 10 minutes before the play begins. When you go to the doors, a Visitor Experience Assistant will look at your ticket and tell you where your seat is to help you.


# SHAKESPEARE BLAYHOUSE COCKPIT THEATRE

When you enter the Cockpit, you will be able to see the stage (the area where the actors perform the show) and the seats where the audience sits, which are benches covered in light-coloured material.




## EXHIBITION GALLERY

You may have a ticket for an event in the Exhibition Gallery. This is on the ground floor.



## SIR KEN DODD PERFORMANCE GARDEN

You may have a ticket for an event in the Sir Ken Dodd Performance Garden. This is accessed from the ground floor.



## THE STUDIO



You may have a ticket for an event in the Studio. This is accessed from the second floor through the Learning Centre.



### EXTRA INFORMATION

If you have any questions about access, or if you need any help, please contact our enquiries desk on 0151 433 7156 or you can email hello@shakespearenorthplayhouse.co.uk.